
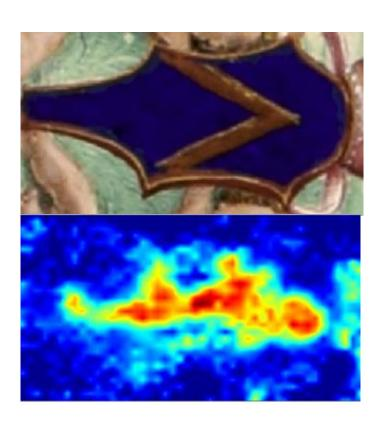




#### **XRF** in Art



Trace element sensitive



Information from depth in the sample




No sample preparation

© 2021 Bruker Innovation with Integrity |



#### **XRF** in Art

- XRF provides key information on objects:
  - reliable, fast, and non-invasive
- But application needs are not always the same. They differ in crucial ways with respect to the what, the where, and the how.



© 2021 Bruker Innovation with Integrity | 3



# XRF, Art and Collections Management











M4 TORNADO



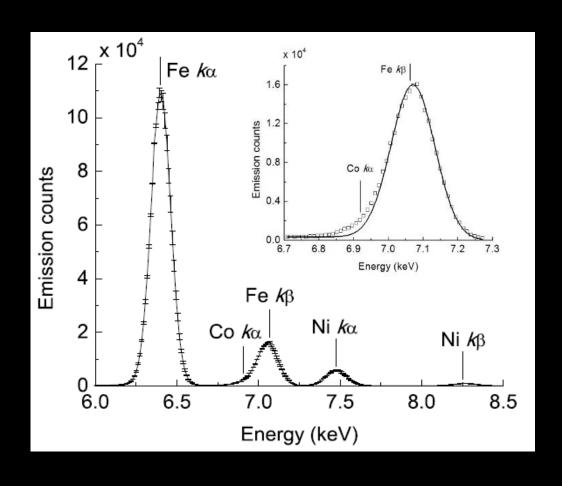
SEM EDS-WDS-µXRF

Lab based

# tankhamun' s iron dagger and its gold sheath

**Bruker ELIO** 



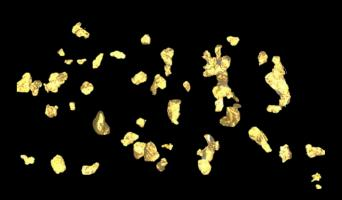



### Looking for electrum, Au-Ag alloy

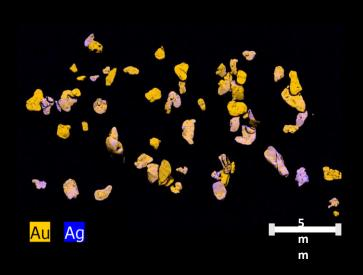
#### Electrum: in a rock




#### Electrum: in river nuggets





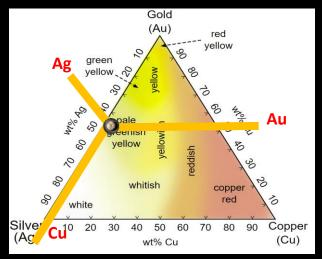


#### **Electrum: the first coins**



1/12<sup>th</sup> Stater, 1.16 g Lydia, Alyattes, 610–561 BC

Au: 52.6 wt.% Ag: 45.7 wt.% Cu: 1.5 wt.%



# The Adoration of Saint Vincent panels Lisbon, Portugal

**Bruker CRONO** 

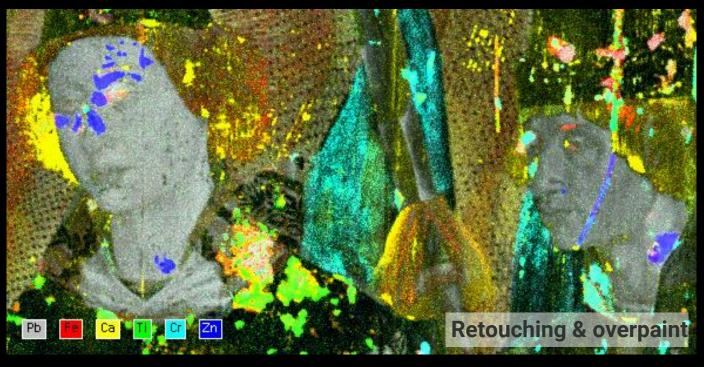






# The Adoration of Saint Vincent panels Lisbon, Portugal

**Bruker CRONO** 








Daguerreotype and silver gelatin photographs reconstruction

Bruker M4











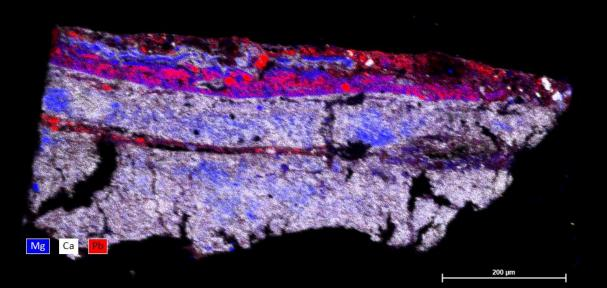


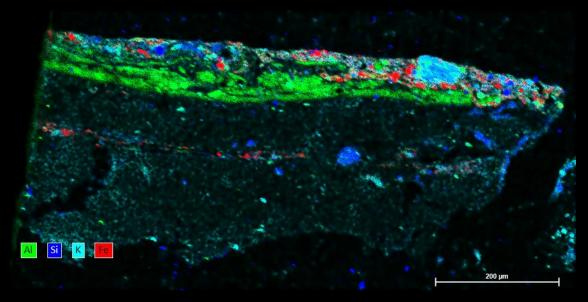
## Leonardo da Vinci Ultima cena (Last supper)

Milano – Cenacolo Vinciano

Bruker XFlash® Flatquad



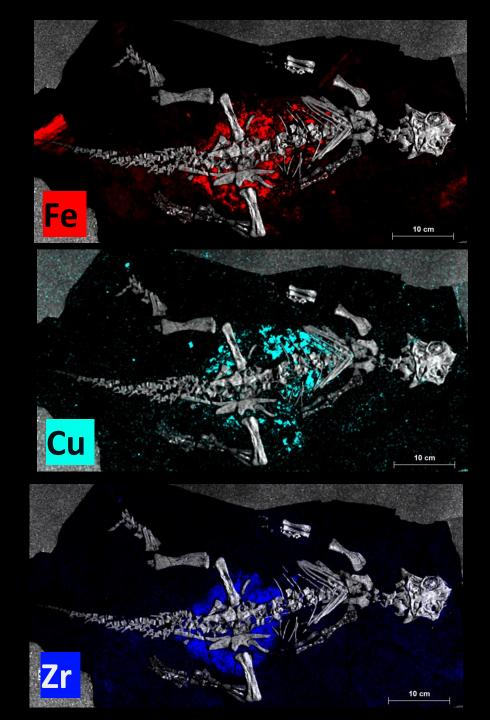





# **Psittacosaurus**

#### Elements surrounding the fossil





# Thank you!



Innovation with Integrity